This article was downloaded by: [jiang shengtao]

On: 13 October 2014, At: 22:28 Publisher: Taylor & Francis

Informa Ltd Registered in England and Wales Registered Number: 1072954 Registered office: Mortimer House,

37-41 Mortimer Street, London W1T 3JH, UK



#### **Desalination and Water Treatment**

Publication details, including instructions for authors and subscription information: <a href="http://www.tandfonline.com/loi/tdwt20">http://www.tandfonline.com/loi/tdwt20</a>

## Research on Fe-loaded ZSM-5 molecular sieve catalyst in high-concentration aniline wastewater treatment

Jiang Sheng-tao<sup>ab</sup>, Zhu Jian-zhong<sup>a</sup>, Bai Shu-Ii<sup>b</sup>, Guan Yu-jiang<sup>b</sup> & Yao Jun<sup>c</sup>

<sup>a</sup> Key Laboratory for Integrated Regulation and Resource Development on Shallow Lake of Ministry of Education, College of Environment, Hohai University, Nan Jing 210098, China, Tel. +86 013626682900

To cite this article: Jiang Sheng-tao, Zhu Jian-zhong, Bai Shu-Ii, Guan Yu-jiang & Yao Jun (2014): Research on Fe-loaded ZSM-5 molecular sieve catalyst in high-concentration aniline wastewater treatment, Desalination and Water Treatment, DOI: 10.1080/19443994.2014.968628

To link to this article: <a href="http://dx.doi.org/10.1080/19443994.2014.968628">http://dx.doi.org/10.1080/19443994.2014.968628</a>

#### PLEASE SCROLL DOWN FOR ARTICLE

Taylor & Francis makes every effort to ensure the accuracy of all the information (the "Content") contained in the publications on our platform. However, Taylor & Francis, our agents, and our licensors make no representations or warranties whatsoever as to the accuracy, completeness, or suitability for any purpose of the Content. Any opinions and views expressed in this publication are the opinions and views of the authors, and are not the views of or endorsed by Taylor & Francis. The accuracy of the Content should not be relied upon and should be independently verified with primary sources of information. Taylor and Francis shall not be liable for any losses, actions, claims, proceedings, demands, costs, expenses, damages, and other liabilities whatsoever or howsoever caused arising directly or indirectly in connection with, in relation to or arising out of the use of the Content.

This article may be used for research, teaching, and private study purposes. Any substantial or systematic reproduction, redistribution, reselling, loan, sub-licensing, systematic supply, or distribution in any form to anyone is expressly forbidden. Terms & Conditions of access and use can be found at <a href="http://www.tandfonline.com/page/terms-and-conditions">http://www.tandfonline.com/page/terms-and-conditions</a>

<sup>&</sup>lt;sup>b</sup> Department of Environmental Engineering, Taizhou University, Tai Zhou 318000, China

<sup>&</sup>lt;sup>c</sup> Zhejiang Xinnong Chemical Industry Co., Ltd., Tai Zhou 317300, China Published online: 09 Oct 2014.

# Desalination and Water Treatment www.deswater.com doi: 10.1080/19443994.2014.968628

Taylor & Francis
Taylor & Francis Group

Research on Fe-loaded ZSM-5 molecular sieve catalyst in high-concentration aniline wastewater treatment

Jiang Sheng-tao<sup>a,b</sup>, Zhu Jian-zhong<sup>a,\*</sup>, Bai Shu-li<sup>b</sup>, Guan Yu-jiang<sup>b</sup>, Yao Jun<sup>c</sup>

<sup>a</sup>Key Laboratory for Integrated Regulation and Resource Development on Shallow Lake of Ministry of Education, College of Environment, Hohai University, Nan Jing 210098, China, Tel. +86 013626682900; emails: jst80@126.com (J. Sheng-tao), Zhuhhai2010@hhu.edu.cn (Z. Jian-zhong)

Received 1 January 2014; Accepted 18 September 2014

#### **ABSTRACT**

Fe-ZSM-5 molecular sieve catalysts were fabricated and characterized through scanning electron microscopy, energy dispersive spectroscopy, and X-ray diffraction techniques. Researches were developed within a heterogeneous Fenton-like catalysis system established with Fe-ZSM-5 molecular sieve catalyst and  $H_2O_2$ , with regard to the effects of pH,  $H_2O_2$  dosage, inlet concentration of aniline, and catalyst dosage on extent of removal and reaction rate, and preliminarily revealed the mechanisms of degradation in aniline wastewater. Outcomes have demonstrated that Fenton-like Fe-ZSM-5 molecular sieve catalysts are functionally stable and recyclable in which the extents of removal of aniline,  $COD_{Cr}$  and TOC are 96.4, 92.5, and 72.5%, respectively; with 3 g catalyst dosed into 500 mL aniline wastewater of 200 mg  $L^{-1}$  in concentration, pH 4, and  $H_2O_2$  of  $0.5Q_{th}$  (0.31 mL  $L^{-1}$ ), the Fenton-like conditions could not only break up the inner structures of aniline, but also catalyze the products in further mineralization to  $CO_2$  and  $H_2O$ .

Keywords: Fe-ZSM-5 molecular sieve; Aniline wastewater; Fenton-like; Degradation

#### 1. Introduction

Aniline, also known as benzamine, with the molecular formula of C<sub>6</sub>H<sub>7</sub>N, is an important material and intermediate in chemical industry, and is widely used in industries including medical, pesticide, chemical, dyes, etc. [1,2] Aniline is a type of highly toxic substance of low biodegradability, and could cause purpura being rapidly absorbed by man through skin and respiration, which led to its being listed as one of the prioritized to-be-controlled environmental pollutants

in China. Aniline enters into the environment mainly from wastewater of the above-mentioned industries, which usually contains a huge amount of aniline. Due to the toxicity of aniline and the characteristics of aniline wastewater, including high concentration and low biodegradability, and that the upper limit is set at 2 mg L<sup>-1</sup> for industrial wastewater emission according to the Grade II requirements in National Comprehensive Standards for Pollution Emission, aniline wastewater treatment is even harder to achieve compliance, and has brought about much focus both in real practice and in studies [3-5]. There have already been many regarding different treatment

<sup>&</sup>lt;sup>b</sup>Department of Environmental Engineering, Taizhou University, Tai Zhou 318000, China

<sup>&</sup>lt;sup>c</sup>Zhejiang Xinnong Chemical Industry Co., Ltd., Tai Zhou 317300, China

<sup>\*</sup>Corresponding author.

approaches, such as biodegradation [6], absorption [7,8], photocatalysis [9], and electro-Fenton [10], which yet have not been proved satisfactory in all ways regarding efficiency, cost, feasibility, etc. In recent years, heterogeneous Fenton-like catalysis, as a typical type of advanced oxidation technique, has brought about universal interest among researchers [11–13].

ZSM-5 molecular sieve is a type of artificial siliconrich zeolite, with Si/Al ratio (SiO<sub>2</sub>/A1<sub>2</sub>O<sub>3</sub>) ranging from 25 to 200, and is usually used as a catalyst carrier in the petrochemical industry, fine chemicals industry, etc. Considering the superiorities of ZSM-5 molecular sieve as catalyst carrier, Fajerwerg et al. [14,15], for the first time, fabricated Fenton-like Fe-ZSM-5 catalysts and established heterogeneous Fenton-like systems with Fe-ZSM-5 catalysts and H<sub>2</sub>O<sub>2</sub>, which realized highly efficient degradation of phenol wastewater. On the basis of above, Shu-xiang et al. [16] conducted researches regarding the effects of different Si/Al rates on phenol degradation and the lifespan of Fe-ZSM-5 catalysts. Studies so far have demonstrated that compared to the traditional Fenton reagents, Fe-ZSM-5 molecular sieve catalysts are very low in iron ion release, which avoids secondary pollution and enables repeated recycling and reuse. However, studies so far haven't gone deep enough into the interface effects and reaction mechanisms of the pollutants and catalysts in the heterogeneous Fenton-like systems, and haven't reported about using Fe-ZSM-5 molecular sieve catalysts for high-concentration aniline wastewater degradation.

In this paper, we established a heterogeneous Fenton-like system based on the preparation of Fe-ZSM-5 molecular sieve catalysts and conducted treatment on high-concentration aniline wastewater, realizing highly efficient removal and mineralization. Meanwhile, Fe-ZSM-5 molecular sieve catalysts could be recycled and reused, and are easy to be separated from the wastewater after treatment. There is no need for pH adjustment in the wastewater, no sludge is generated, and the process is both simple and easy to be controlled, all of which leading to a promising prospect of practical utilization.

#### 2. Materials and approaches

#### 2.1. Reagents and instruments

Chemicals, including aniline, ferrous sulfate, 30%  $H_2O_2$ , and others, are all graded analytical reagent; ZSM-5 molecular sieves are purchased from Tianjin Nanhua Catalysts Co., Ltd. Aniline wastewater used in the experiment is prepared with a certain dosage of aniline and purified water. Instruments used in the experiment include UV-7504 (A) ultraviolet–visible spectrophotometer, DELTA-320 pH meter, thermostatic

magnetic stirrer, KYC-1102C air thermostatic table, Shimadzu TOC meter, Hitachi S-4800 scanning electron microscope (SEM), and D8 ADVANCE X-ray diffractometer.

#### 2.2. Catalyst fabrication and characterization

## 2.2.1. Fabrication of Fe-ZSM-5 molecular sieve catalysts

ZSM-5 molecular sieves were roasted and activated for 2 h under 400°C, then cooled down to room temperature; these were added into ferrous sulfate solutions of certain concentrations, adjusting the pH to 4, and the solutions were continuously stirred at a low speed for 6 h with a magnetic stirrer. Drops of 20% ammonia water were drippedinto the solutions until the pH reached 9, and the solutions were stirred again at a low speed for 1 h with a magnetic stirrer. The mixed materials were vacuum filtered for the precipitate, which was washed with deionized water three times afterwards, and then dried in vacuum, followed by being roasted in tube furnaces under 350°C for the Fe-ZSM-5 catalysts required[14].

## 2.2.2. Characterization of Fe-ZSM-5 molecular sieve catalysts

Microstructures of samples were observed by SEM with a Hitachi S-4800 machine (Tokyo, Japan). Composition and quantity of all elements in the ZSM-5 and Fe-ZSM-5 were tested using energy dispersive spectrometry (EDS). Crystal structures of samples were determined by performing X-ray diffraction (XRD) on the D8 ADVANCE X-ray diffraction spectrometer (Bruker, German) with a Cu K $\alpha$  target at 40 kV and 50 mA at a scan rate of 1° 2 $\theta$  min<sup>-1</sup>.

#### 2.3. Analysis approaches

Spectrophotometric method with N-(1-naphthyl) ethylenediamine was adopted for determining the concentration of aniline [17], potassium dichromate for COD, and Shimadzu TOC analyzer for TOC, phenanthroline spectrophotometry for iron ion concentration, and pH meter for pH.

#### 2.4. Definition of baseline conditions

In this experiment, baseline conditions for heterogeneous Fenton reactions are defined as: aniline wastewater of 500 mL with a concentration of  $100 \text{ mg L}^{-1}$ ; and  $Q_{th}$  represents the theoretical dosage

of peroxide to completely mineralize aniline to  $CO_2$ , and  $1.0Q_{th} = (0.61 \text{ mL of } 30\% \text{ H}_2O_2 \text{ dosage})/(\text{per L of aniline wastewater}).$ 

#### 3. Results and discussion

#### 3.1. Characterization of catalysts

The Fe-ZSM-5 catalyst was prepared by high temperature solid-state reaction using the ZSM-5 molecular sieves [14]. The microstructures of ZSM-5 and Fe-ZSM-5 were observed by SEM as shown in Fig. 1. By comparison between ZSM-5 and Fe-ZSM-5, we can see that the microstructures of these two have no significant difference. But it can be seen from the pictures that Fe-ZSM-5 is relatively rougher than ZSM-5, showing a tendency of further bonding between the particles.

The EDS analysis of ZSM-5, presented in Fig. 2 and Table 1, showed 6.95% C, 53.54% O, 38.17% Si and 1.34% Al atomic weight consisting of the ZSM-5. Likewise, the EDS analysis of Fe-ZSM-5, presented in Fig. 2 and Table 1, showed 9.38% C, 60.50% O, 24.85% Si, 4.39% Fe, and 0.88% Al atomic weight consisting of the Fe-ZSM-5. The iron peak, which does not exist in

Fig. 2(a) and does exist in Fig. 2(b), proves that iron has been introduced into Fe-ZSM-5 molecular sieve catalysts. Judging from the atomic weight percentage shown in Table 1, Fe-ZSM-5, as compared with ZSM-5, contains iron that takes up 4.39% of all weight, which that means iron has been successfully loaded onto ZSM-5 molecular sieves [15,16].

The XRD pattern for ZSM-5 and Fe-ZSM-5 is presented in Fig. 3. As could been seen, there are five distinctive peaks at 20.87°, 23.09°, 23.13°, 23.31°, and 23.93° for ZSM-5 and Fe-ZSM-5, respectively, which means that ZSM-5 and Fe-ZSM-5 are formed with good crystal structures [16]. The diffraction peaks of ZSM-5 at featured locations are much higher than that of Fe-ZSM-5, which shows that iron has been dispersed on the ZSM-5 molecular sieves and has formulated a certain degree of crystal build-up.

#### 3.2. Influential factors on Fenton-like reactions

#### 3.2.1. Effects of pH on aniline removal

Heterogeneous systems were established with Fe-ZSM-5 catalysts and  $H_2O_2$ , and were used to degrade 500 mL wastewater of 200 mg  $L^{-1}$  aniline concentration,




Fig. 1. The SEM partners of ZSM-5 and Fe-ZSM-5. (a) The SEM partners of ZSM-5 and (b) The SEM partners of Fe-ZSM-5.

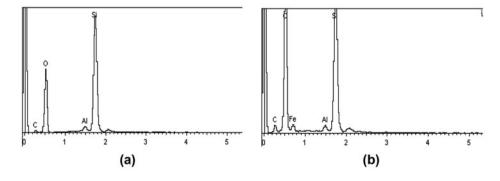


Fig. 2. The EDS partners of ZSM-5 (a) and Fe-ZSM-5 (b).

Table 1 Comparison of ZSM-5 and Fe-ZSM-5 atomic weight percent

| Weight percentage (%) | Fe   | С    | О     | Al   | Si    |
|-----------------------|------|------|-------|------|-------|
| ZSM-5                 | 0    | 6.95 | 53.54 | 1.34 | 38.17 |
| Fe-ZSM-5              | 4.39 | 9.38 | 60.50 | 0.88 | 24.85 |

the results of which are shown in Fig. 4. Under room temperature with  $H_2O_2$  dosage of  $Q_{th} = 0.61$  mL L<sup>-1</sup> (theoretical dosage), and catalysts' dosage of 3.0 g, the extent of removal of aniline was determined as 93.2, 99.1, 98.5, 72.9 and 70% respectively in accordance with pH set at 2, 4, 6, 8 and 10, following an order of pH 4 > pH 2 > pH 6 > pH 8 > pH 10. These experiments demonstrate that the heterogeneous Fenton-like systems established with Fe-ZSM-5 catalysts and  $H_2O_2$  could perform good treatment when pH ranges from 2 to 10, and compared with traditional Fenton reactions, heterogeneous Fenton-like reactions adapt to a wider range of pH.

#### 3.2.2. Effects of catalyst dosage on aniline removal

With pH set at 4,  $H_2O_2$  dosage of  $0.5Q_{th} = 0.31$  mL  $L^{-1}$ , and Fe-ZSM-5 dosage of 0, 0.75, 1.5, 3.0 respectively, the results of heterogeneous catalysis oxidation on 500 mL wastewater of 200 mg  $L^{-1}$  aniline concentration are shown in Fig. 5. It was demonstrated that with no catalyst, the extent of removal of aniline was only 2.6%, which means  $H_2O_2$  is not only strong at oxidizing but also degrading aniline; with cata-

lyst dosages of 0.75, 1.5, and 3 g, respectively, the extent of removal went up to 36.5, 71.6 and 96.4%, which shows a significant raise of the extent of removal of aniline, as more catalysts were dosed into the heterogeneous Fenton system. The experiment shows that with more catalysts in the heterogeneous catalysis oxidation system, there is more active surface in a given volume, which increases the chance of collision with  $H_2O_2$  to generate a free hydroxyl (HO'), and brings about higher efficiency and rate of aniline degradation [18].

#### 3.2.3. Effects of $H_2O_2$ dosage on aniline removal

With pH set at 4, catalysts' dosage of 3 g, the results of heterogeneous catalysis oxidation on 500 mL wastewater of 200 mg L<sup>-1</sup> aniline concentration in accordance with different H<sub>2</sub>O<sub>2</sub> dosage are shown in Fig. 6. It was demonstrated that within 120 min, the extent of removal of aniline was 99.2, 96.2, 94.8, 93.3, and 81.2%, respectively, in accordance with H<sub>2</sub>O<sub>2</sub> dosage of  $Q_{th}$  (0.61 mL L<sup>-1</sup>), 0.8 $Q_{th}$  (0.49 mL L<sup>-1</sup>), 0.6 $Q_{th}$  $(0.37 \text{ mL L}^{-1})$ ,  $0.5Q_{th}$   $(0.31 \text{ mL L}^{-1})$ , and  $0.3Q_{th}$  $(0.18 \text{ mL L}^{-1})$ , and this  $H_2O_2$  dosage does impact the extent of removal of aniline. As H<sub>2</sub>O<sub>2</sub> dosage decreases, the extent of removal of aniline goes down, which is fairly obvious from the dosage that goes  $(0.31 \text{ mL L}^{-1})$ down from  $0.5Q_{th}$ to  $0.3Q_{th}$ (0.18 mL L<sup>-1</sup>). However, it was also demonstrated that even though H<sub>2</sub>O<sub>2</sub> concentration is low, a heterogeneous Fenton-like system established with Fe-ZSM-5 and H<sub>2</sub>O<sub>2</sub> is still strong at oxidizing and degrading aniline wastewater, with the extent of removal always

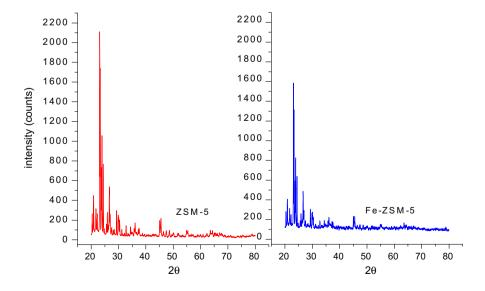


Fig. 3. XRD patterns of ZSM-5 and Fe-ZSM-5 catalysts.

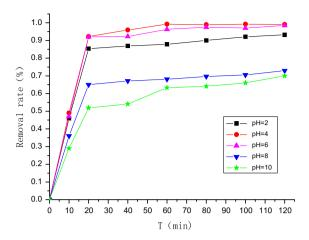


Fig. 4. Effects of pH on degradation of aniline.

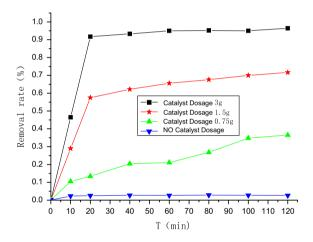


Fig. 5. Effects of Fe-ZSM-5 dosage on degradation of aniline.

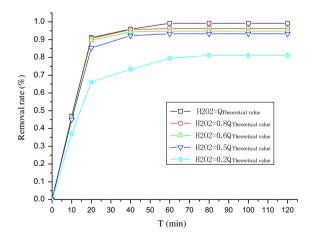


Fig. 6. Effects of H<sub>2</sub>O<sub>2</sub> dosage on degradation of aniline.

above 80%, which means a lot in bringing down the running cost in treatment projects.

### 3.2.4. Effects of initial aniline concentration on aniline removal

With pH set at 4,  $H_2O_2$  dosage of  $0.5Q_{th}$  (0.31 mL L<sup>-1</sup>) and catalyst' dosage of 3.0 g, the results of heterogeneous Fenton-like catalysis oxidation on wastewater of different initial aniline concentrations are shown in Fig. 7.

Fig. 7 shows that with initial aniline concentration at 100, 200, 300, and 400 mg L $^{-1}$ , respectively, the extent of removal gets 94.7, 90.7, 76.3, and 54.1% accordingly within 20 min, and 100, 96.4, 92.1, and 74% within 120 min, respectively. The results demonstrated that with a fixed dosage of  $H_2O_2$  and catalysts, a heterogeneous Fenton-like system performs a good degradation for aniline wastewater ranging from 100 to 400 mg L $^{-1}$ , and reaches the best at 100 mg L $^{-1}$ . With an increase in initial concentration, the extent of removal goes down, as the quantity of effective active matter 'OH generated is limited to the dosage of  $H_2O_2$  and thus, restrains the capacity of degrading aniline.

#### 3.2.5. Efficiency of catalyst recycling and reuse

With pH set at 4,  $H_2O_2$  dosage of  $0.5Q_{th}$  (0.31 mL  $L^{-1}$ ) and catalysts' dosage of 3 g, we carried out experiments on catalyst recycling and reuse on 500 mL wastewater of 200 mg  $L^{-1}$  aniline concentration. After each 120 min of reaction, the used catalysts were filtered out and put into use for the next round, the results of which are shown in Table 2. It indicates that there was an obvious slow drop in efficiency as

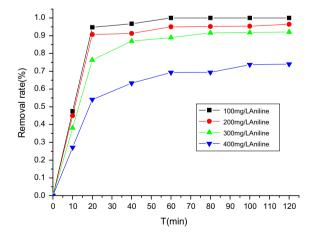


Fig. 7. Effects of initial concentration on degradation of aniline.

Table 2
Efficiency of Fe-ZSM-5 after recycling

| Cycling runs     | Original use | First reuse | Second reuse | Third reuse | Fourth reuse | Fifth reuse |
|------------------|--------------|-------------|--------------|-------------|--------------|-------------|
| Removal rate (%) | 97.2         | 96.4        | 95.7         | 95.3        | 93.5         | 93.4        |

the recycles progressed and the aniline extent of removal was kept above 93%. Iron dissolution was also tested during the experiments through phenanthroline spectrophotometry [19], which identified no iron concentration (while the minimum threshold is  $0.03~{\rm mg~L^{-1}}$ ) and thus, testified that during the experiments, iron on ZSM-5 molecular sieves was firmly loaded, and these Fe-ZSM-5 catalysts have relatively long lifespans with stable properties, being recyclable and reusable, and practically valuable.

#### 3.3. $COD_{Cr}$ , TOC and aniline removal efficiency

For 500 mL wastewater of 200 mg  $L^{-1}$  aniline concentration, with pH set at 4,  $H_2O_2$  dosage of  $0.5Q_{th} = 0.31$  mL  $L^{-1}$ , and catalysts' dosage of 3 g, the extents of removal of  $COD_{Cr}$ , TOC, and aniline are shown in Fig. 8. It was demonstrated that in the Fenton-like system, the benzene structure in aniline is destroyed and further mineralized. After the reactions, the extent of removal of aniline is higher than that of  $COD_{Cr}$ , and even higher than that of TOC, which indicates that during the reactions, not all aniline got mineralized into  $CO_2$ , but partly converted into other organics such as alcohols and acetic acids.

#### 3.4. The reaction kinetics of $COD_{Cr}$ , TOC and aniline

There are researches [19–21] showing that during the oxidation of organics, Fenton-like reactions follow

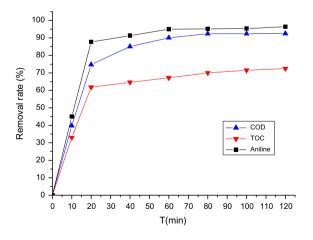


Fig. 8. Comparison of COD<sub>Cr</sub>, TOC and aniline removal efficiency.

In  $(C/C_0) = -k t$ , the first-order reaction kinetic equation. This paper studies the reaction kinetic equations of Fenton-like oxidation on aniline wastewater by two reaction stages with the first-order reaction kinetic equation, and the results are shown in Fig. 9. The reaction rates of aniline removal, COD removal, and TOC removal are the highest during the first 20 min of reaction, being up to 0.105, 0.0687, and 0.0481 min<sup>-1</sup>, respectively, and went lower to 0.0116, 0.0120, and 0.0034 min<sup>-1</sup> for the last 100 min.

#### 3.5. Studies on Fenton-like degradation mechanism

Two theories have so far been raised regarding the mechanism of heterogeneous Fenton-like reactions, one of which believes that Fe<sup>2+</sup> in Fenton-like catalysts gets dissolved out under acidic conditions and traditional homogeneous Fenton reactions occur to degrade the targeted pollutants; another is that Fenton-like catalysts absorb the H<sub>2</sub>O<sub>2</sub> and targeted pollutants onto the surface where oxidation-reduction reactions take place and degrade the targeted pollutants [22]. Chou et al. think that as long as the general iron concentration in the solutions is below  $0.07 \text{ mmol L}^{-1}$ , which is 3.92 mg L<sup>-1</sup>, Fenton-like reactions are dominantly heterogeneous [23]. This paper adopted phenanthroline spectrophotometry to determine the iron dissolution during the experiments and identified no iron concentration (while the minimum threshold is  $0.03 \text{ mg L}^{-1}$ ), indicating the non-existence of iron dissolution, and

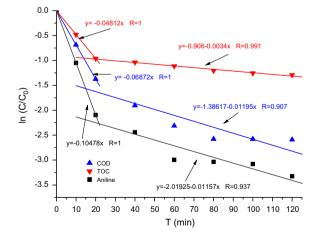


Fig. 9. Reaction kinetics of COD<sub>Cr</sub>, TOC and aniline.

•OH + Aniline → Degradation Products

Fig. 10. Fenton-like degradation mechanism.

also the catalysis oxidation of Fe-ZSM-5 catalyst on targeted aniline is not a traditional homogeneous Fenton reaction, but probably a heterogeneous Fenton-like micro-superficial reaction.

Both Fe ( $\Pi$ ) and Fe ( $\Pi$ ) loaded on ZSM-5 molecular sieves could react with  $H_2O_2$ , generating 'OH and 'HO<sub>2</sub>, respectively, of which the latter is weaker at oxidizing compared with the first, and could only last for a very short time in the solutions, which indicates that the oxidative degradation in Fenton-like systems is primarily brought about by 'OH [23,24]. Therefore, the reaction mechanisms of Fe-ZSM-5 Fenton-like catalysts catalyzing organics are shown in Fig. 10.

#### 4. Conclusions

- (1) Fenton-like reactions with Fe-ZSM-5 molecular sieves as catalysts have good treatment performance across a pH range from 2 to 10, which breaks the limitation in traditional Fenton reactions, in which the pH needs to be controlled to keep the reaction acidic.
- (2) The catalysis oxidation of aniline wastewater by Fe-ZSM-5 molecular sieve catalysts is not a traditional homogeneous Fenton reaction, but a heterogeneous Fenton-like reaction. The oxidation and degradation in Fenton-like systems is primarily brought about by a free 'OH generated from Fe (Π) and Fe (III) loaded onto ZSM-5 reacting with H<sub>2</sub>O<sub>2</sub>, which is a microsuperficial reaction.

(3) Fe-ZSM-5 molecular sieve catalysts have stable properties, and are recyclable and reusable. Fenton-like conditions could not only break and degrade the structures of aniline, but also further mineralize the degradation products into CO<sub>2</sub> and H<sub>2</sub>O with catalysis.

#### Acknowledgements

This work was financially supported by the Public Technology Applied Research Fund of Zhejiang Province Science and Technology Department [grant number 2013C33020] and Environmental Science and Technology Project of Zhejiang Province [grant number 2013B018].

#### References

- [1] S. Chen, D. Sun, J.-S. Chung, Simultaneous methanogenesis and denitrification of aniline wastewater by using anaerobic-aerobic biofilm system with recirculation, J. Hazard. Mater. 169 (2009) 575–580.
- [2] M. Delnavaz, B. Ayati, H. Ganjidoust, Prediction of moving bed biofilm reactor (MBBR) performance for the treatment of aniline using artificial neural networks (ANN), J. Hazard. Mater. 179 (2010) 769–775.
- [3] S. Zhang, A. Li, D. Cui, J. Yang, F. Ma, Performance of enhanced biological SBR process for aniline treatment by mycelial pellet as biomass carrier, Bioresour. Technol. 102 (2011) 4360–4365.
- [4] Z. Gu, M. Gao, Z. Luo, Bis-pyridinium dibromides modified organo-bentonite for the removal of aniline from wastewater: A positive role of  $\pi$ - $\pi$  polar interaction, Appl. Surf. Sci. 290 (2014) 107–115.
- [5] Y. Ren, T. Li, C. Wei, Competitive adsorption between phenol, aniline and *n*-heptane in tailrace coking wastewater, Water Air Soil Pollut. 224 (2013) 1365–1370.
- [6] Q. Jin, Z. Hu, Z. Jin, L. Qiu, W. Zhong, Z. Pan, Bio-degradation of aniline in an alkaline environment by a novel strain of the halophilic bacterium, *Dietzia natron-olimnaea* JQ-AN, Bioresour. Technol. 117 (2011) 154–158.
- [7] F. An, X. Feng, B. Gao, Adsorption of aniline from aqueous solution using novel adsorbent PAM/SiO<sub>2</sub>, Chem. Eng. J. 151 (2009) 18–187.
- [8] G. Xiao, L. Long, Efficient removal of aniline by a water-compatible microporous and mesoporous hyper-cross-linked resin and XAD-4 resin: A comparative study, Appl. Surf. Sci. 258 (2012) 6465–6471.
- [9] H. Tang, J. Li, Y. Bie, L. Zhu, J. Zou, Photochemical removal of aniline in aqueous solutions: Switching from photocatalytic degradation to photo-enhanced polymerization recovery, J. Hazard. Mater. 175 (2010) 977–984.
- [10] J. Anotai, C.-C. Su, Y.-C. Tsai, M.-C. Lu, Effect of hydrogen peroxide on aniline oxidation by electro-Fenton and fluidized-bed Fenton processes, J. Hazard. Mater. 183 (2010) 888–893.

- [11] H.-Y. Xu, M. Prasad, Y. Liu, Schorl: A novel catalyst in mineral-catalyzed Fenton-like system for dyeing wastewater discoloration, J. Hazard. Mater. 165 (2009) 1186–1192.
- [12] J.-M. Leea, J.-H. Kima, Y.-Y. Chang, Y.-S. Chang, Steel dust catalysis for Fenton-like oxidation of polychlorinated dibenzo-p-dioxins, J. Hazard. Mater. 163 (2009) 222–230.
- [13] N. Panda, H. Sahoo, S. Mohapatra, Decolourization of Methyl Orange using Fenton-like mesoporous Fe<sub>2</sub>O<sub>3</sub>– SiO<sub>2</sub> composite, J. Hazard. Mater. 185 (2011) 359–365.
- [14] K. Fajerwerg, H. Debellefontaine, Wet oxidation of phenol by hydrogen peroxide using heterogeneous catalysis Fe-ZSM-5: A promising catalyst, Appl. Catal. B: Environ. 10 (1996) L229–L235.
- [15] K. Fajerwerg, J.N. Foussard, A. Perrard, H. Debellefontaine, Wet oxidation of phenol by hydrogen peroxide: The key role of pH on the catalytic behaviour of Fe-ZSM-5, Water Sci. Technol. 35(4) (1997) 103–110.
- [16] L.U. Shu-xiang, W.E.I. Jia, H.U. Yang, Catalytic oxidation of phenol in waste water with high concentration by Fe-ZSM-5 zeolite catalyst, Chin. J. Process Eng. 8(4) (2008) 751–755.
- [17] GB 11889-89, Water Quality—Determination of Aniline Compounds—Spectrophotometric Method with N-(1-naphthyl) Ethylenediamine [S], (in Chinese).

- [18] S.H. Tian, Y.T. Tu, D.S. Chen, Degradation of Acid Orange II at neutral pH using Fe2(MoO4)3 as a heterogeneous Fenton-like catalyst, Chem. Eng. J. 169 (2011) 31–37.
- [19] F. Ji, C. Li, J. Zhang, L. Deng, Efficient decolorization of dye pollutants with LiFe(WO4)2 as a reusable heterogeneous Fenton-like catalyst, Desalination 269 (2011) 284–290.
- [20] N.K. Daud, B.H. Hameed, Fenton-like oxidation of reactive black 5 solution using iron-Montmorillonite K10 catalyst, J. Hazard. Mater. 176 (2010) 1118–1121.
- [21] N. Masomboon, C. Ratanatamskul, M.-C. Lu, Kinetics of 2,6-dimethylaniline oxidation by various Fenton processes, J. Hazard. Mater. 192 (2011) 347–353.
- [22] İ.W.C.E. Arends, R.A. Sheldon, Activities and stabilities of heterogeneous catalysts in selective liquid phase oxidations: Recent developments, Appl. Catal., A 212 (2001) 175–187.
- [23] S. Chou, C. Huang, Y.H. Huang, Heterogeneous and homogeneous catalytic oxidation by supported  $\gamma$ -FeO-OH in a fluidized-bed reactor: Kinetic approach, Environ. Sci. Technol. 35(6) (2001) 1247–1251.
- [24] N. Wang, L.H. Zhu, D.L. Wang, M.Q. Wang, Z.F. Lin, Sono-assisted preparation of highly-efficient peroxidase-like Fe<sub>3</sub>O<sub>4</sub> magnetic nanoparticles for catalytic removal of organic pollutants with H<sub>2</sub>O<sub>2</sub>, Ultrason. Sonochem. 17(3) (2010) 526–533.